

Trane XStream™ eXcellent

Water-cooled Chillers with High Speed Centrifugal Compressors

XStream eXcellent is a new model within Trane's XStream range able to reach market-leading Energy Efficiency Ratio (EER) and European Seasonal Energy Efficiency Ratio (ESEER) with lower sound levels.

This model GVWF is available with a choice of refrigerants: R134a or R1234ze which has a GWP value of less than one to exceed current F-Gas legislation requirements and help customers reduce their carbon dioxide (CO₂) emissions and achieve extreme part load and full load efficiencies.

XStream eXcellent chillers are suited for critical environments like



Office buildings



Pharmaceutical industry



Healthcare



Plastic industry



Data Centers



Hospitality industry



Automotive industry



District Cooling

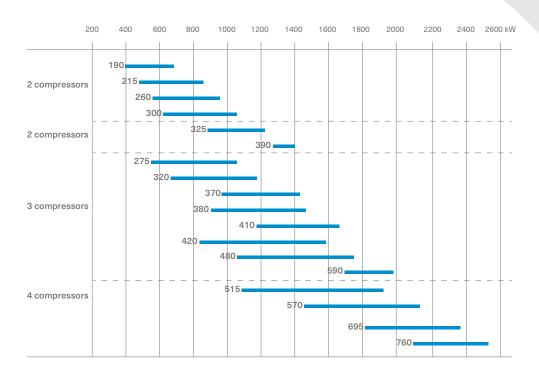
Range description



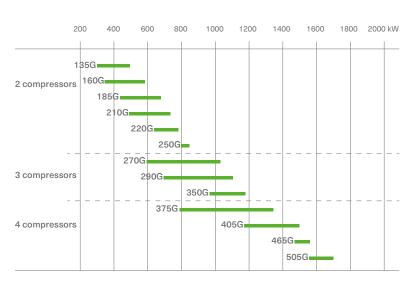
A model for every need

Trane's XStream eXcellent provides a wide capacity range up to 2.6 MW with industry-leading part load and full load efficiencies.

R134a







XStream eXcellent chillers

Excellence is standard

Standard on all models

- Multiple compressors (2, 3 or 4)
- Double refrigerant circuit
- · Economizer circuit
- EMC filter to avoid harmonic transfer to compressor(s)



Smart

Easy operation thanks to smart controls and a user-friendly touchscreen interface.



Energy Efficient

Choose from three different efficiency tiers to respond to every building or process requirement.



Green

Two different refrigerant alternatives: R134a and HFO R1234ze with GWP<1.



Reliable

No compromise: You can count on Trane's legendary reliability.

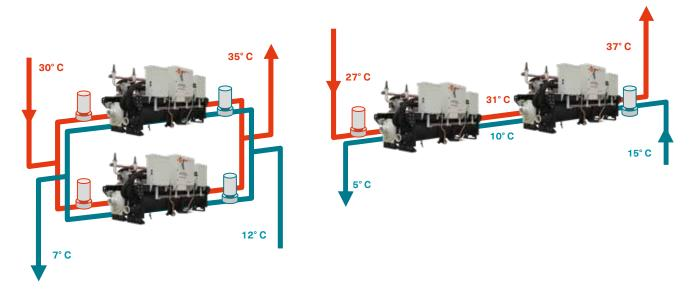




Multiple chiller plants



Overall efficiency can be further improved by using an alternative chiller lay-out to the conventional parallelpiped configuration. For example, chillers can be piped in series, on the evaporator side, on the condenser side or both.



This layout provides the opportunity for

- Lower chilled water design temperature with larger ΔT
- Reduced design flow
- Installation and operational cost savings by fewer installed pumps and valves, reduced pipe diameters and chiller downsizing
- · Maximized system efficiency
- Continuous temperatures allow better stability of controls

By combining series configuration with Variable Primary Flow (VPF) it is possible to further increase system efficiency.

Variable Primary Flow (VPF) capabilities



VPF systems provide building owners with multiple cost savings derived directly from pump operation. The XStream series is designed to make VPF easy to use.

- The evaporator on the XStream series can run safely with up to 50% water flow reduction.
- The microprocessor and capacity control algorithms are designed to handle a maximum of 10% change in water flow rate per minute in order to maintain ±0.3°C temperature control leaving the evaporator.
- For applications in which system energy savings are the priority and tight temperature control is classified as +/- 1.1°C, up to 30% change in flow per minute is possible.
- With the help of a TRANE software analysis tool, you can determine whether the anticipated energy savings justify the use of VPF in a particular application.

The Future of F-Gases

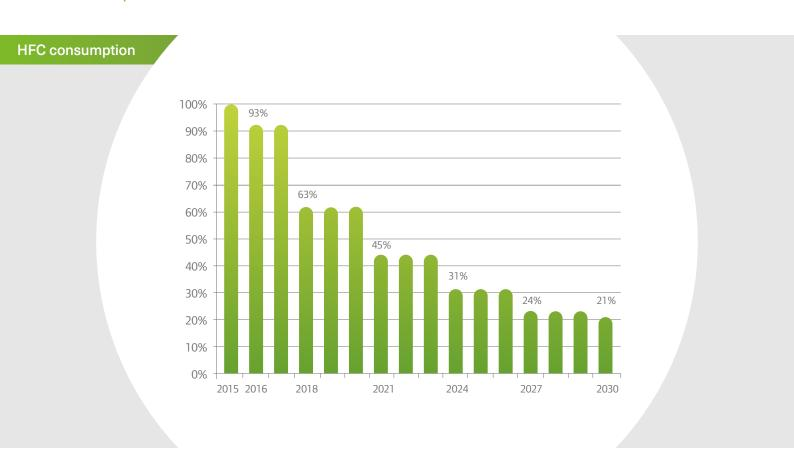
The fluorinated refrigerants phase-down, as defined in the new EU F-Gas Regulation, is a step-by-step approach where the quantities of HFCs expressed in CO_2 equivalent that are placed on the market are gradually reduced. As a result of the phase-down, HFC consumption will be reduced by 79% by 2030.

This is an unprecedented reduction and means that industry and users need to make, over time, the

transition to refrigerants with a lower global warming potential.

Trane, recognized as a leading innovator in the HVAC industry, introduces this new, next generation, lower GWP refrigerant in Sintesis and other products to be front running in the marketplace and to support your strong sustainability objectives.

Trane - provider of sustainable solutions.



Baseline value (100%) is the annual average of total quantity of CO₂ equivalents placed on the EU market from 2009 to 2012.

An environmentally sustainable solution

EcoWise_{TM}

XStream Excellent chillers with low GWP refrigerants are part of the EcoWise™ portfolio of products that are designed to lower their environmental impact with next-generation, low global warming potential (GWP) refrigerants and high-efficiency operation.



New R1234ze

Ozone depletion potential = 0 Low global warming potential (GWP<1)

Refrigerant	Global Warming Potential (GWP)
R410A	1924
R407C	1624
R134a	1300
R513A	572
R454B	467
R515B	299
R1234ze	<1



Features

Innovative solutions to your needs

Two different refrigerant alternatives

- R134a
- R1234ze with GWP<1

1 High speed centrifugal compressor

- Oil free and silent operation thanks to magnetic bearings
- Integrated Variable Frequency Drive
- · Soft starter module
- · Only one moving part



Trane combined smart control and interface*

- Leading TD7 touch screen with 7" color display
- · Clear display of critical information
- · Monitor settings, data trending, reports and alarms
- Simple, intuitive navigation
- · Effective operation, monitoring and management
- · Durable construction for both indoor and outdoor use





- Trane patented Compact -High performance - Integrated design - Low charge (CHIL) flooded evaporator*
 - Double pass or counter flow single pass, depending on unit size
 - · Reduced refrigerant volume
 - Increased efficiency
 - · Reduced carbon footprint





4 Dual refrigerant circuit Multi Compressor

- Provide redundancy
- · Reduce the impact of any failure

General specifications

General Data for cooling performances

		GVWF	GVWF G
Condenser leaving water temperature (min/max)	(°C) Low Lift units	+20 / +	-55
	High Lift units	+20 / +	-42
Evaporator leaving water temperature (min/max)	(°C)	+5 / +	20
Power supply	(V/Ph/Hz)	400/3/	/50
Refrigerant		R134a	R1234ze

GVWF



Unit size		GVWF 190	GVWF 215	GVWF 260	GVWF 300	GVWF 325	GVWF 390	GVWF 275	GVWF 320	GVWF 370
Compressor Lift		High	High	High	Low	Low	Low	High	High	Low
Maximum Gross Capacity (1)	(kW)	698	838	977	1052	1215	1388	1054	1184	1420
Rated performances (1)										
Gross Cooling Capacity	(kW)	594	712	830	894	1032	1179	896	1006	1207
Gross EER (1)		5,23	5,25	5,34	5,61	5,74	5,82	5,42	5,34	5,70
Net Cooling Capacity (1)(2)	(kW)	593	711	829	893	1031	1178	895	1005	1206
Net EER (1)(3)(4)		4,98	5,02	5,13	5,35	5,59	5,71	5,27	5,18	5,60
SEER (4)		8,10	8,30	8,13	8,33	9,13	9,35	9,10	8,98	9,45
Space Cooling Efficiency ηs,c (3)	(%)	321	329	322	330	362	371	361	356	375
SEPR High Temperature (4)		8,54	8,81	9,08	9,50	10,24	10,85	9,15	9,16	9,99
Number of refrigerant circuits		2	2	2	2	2	2	2	2	2
Number of compressors		2	2	2	2	2	2	3	3	3
Sound power level (5)	(dB(A))	91	91	93	96	98	100	92	93	98
Weights and dimensions										
Length	(mm)	2976	2976	2976	3476	4730	4804	4730	4730	4804
Width	(mm)	1125	1125	1125	1125	1700	1800	1700	1700	1800
Height	(mm)	1920	1920	1920	1920	2032	2135	2032	2032	2135
Operating Weight	(kg)	2310	2810	3020	3370	4094	4954	4110	4102	5177

Unit size	GVWF 380	GVWF 410	GVWF 420	GVWF 480	GVWF 590	GVWF 515	GVWF 570	GVWF 695	GVWF 760
Compressor Lift	High	Low	Low	Low	Low	High	Low	Low	Low
Maximum Gross Capacity (1) (kW)	1446	1684	1583	1763	1973	1933	2126	2349	2529
Performances at Optimum SEER (1)									
Gross Cooling Capacity (kW)	1228	1431	1345	1498	1861	1642	2126	1995	2529
Gross EER (1)	5,50	5,72	5,61	5,62	5,61	5,56	5,15	5,75	5,49
Net Cooling Capacity (1)(2) (kW)	1227	1430	1344	1497	1860	1641	2125	1995	2526
Net EER (1)(3)(4)	5,32	5,58	5,37	5,47	5,52	5,39	4,98	5,65	5,36
SEER (4)	9,13	9,23	9,18	9,20	9,50	8,98	8,78	9,55	8,85
Space Cooling Efficiency ηs,c (3) (%)	362	366	364	365	377	356	348	379	351
SEPR High Temperature (4)	9,24	9,95	9,46	9,70	9,53	9,63	8,79	10,29	9,28
Number of refrigerant circuits	2	2	2	2	2	2	2	2	2
Number of compressors	3	3	3	3	3	4	4	4	4
Sound power level (5) (dB(A)) 94	98	98	100	102	96	99	101	103
Weights and dimensions									
Length (mm	4730	4804	4730	4804	5245	4804	4804	5444	5444
Width (mm	1700	1800	1700	1800	2141	1800	1800	2141	2141
Height (mm	2032	2135	2032	2135	2315	2135	2135	2315	2315
Operating Weight (kg)	4317	5177	4317	5177	8076	5401	5574	8263	8323

⁽¹⁾ Evaporator 12/7°C and 0.0 $m^2 K/kW$, and condenser at 30/35°C and 0.0 $m^2 K/kW$

⁽²⁾ Net performances calculated as per EN 14511-2013.

⁽³⁾ ns.c / SEER as defined in Directive 2009/125/EC of the European Parliament and of the Council with regard to Ecodesign requirements for Comfort Chillers with 2000 kW maximum capacity - COMMISSION REGULATION (EU) N° 2016/2281 of 20 December 2016

⁽⁴⁾ SEPR High temperature as defined in Directive 2009/125/EC of the European Parliament and of the Council with regard to Ecodesign requirements for Comfort Chillers with 2000 kW maximum capacity - COMMISSION REGULATION (EU) N° 2016/2281 of 20 December 2017

⁽⁵⁾ At max capacity and in accordance with ISO9614



GVWF G



Unit size		GVWF 135 G	GVWF 160 G	GVWF 185 G	GVWF 210 G	GVWF 220 G	GVWF 250 G	GVWF 270 G
Compressor Lift		High	High	High	Low	Low	Low	High
Maximum Gross Capacity (1)	(kW)	502	595	689	751	782	827	1034
Performances at Optimum SEER (1)							
Gross Cooling Capacity	(kW)	425	506	586	733	779	825	878
Gross EER (1)		5,33	5,28	5,40	5,11	5,19	5,36	5,67
Net Cooling Capacity (1)(2)	(kW)	425	505	585	732	778	824	877
Net EER (1)(3)(4)		5,08	5,06	5,16	4,88	5,02	5,15	5,51
SEER (4)		8,05	8,00	8,05	7,80	7,85	7,50	9,18
Space Cooling Efficiency ηs,c (3)	(%)	319	317	319	309	311	297	364
SEPR High Temperature (4)		8,62	8,77	8,98	8,44	8,90	9,21	9,65
Number of refrigerant circuits		2	2	2	2	2	2	2
Number of compressors		2	2	2	2	2	2	3
Sound power level (5)	(dB(A))	90	91	92	95	96	98	93
Weights and dimensions								
Length	(mm)	2976	2976	2976	2976	2976	3476	4730
Width	(mm)	1125	1125	1125	1125	1125	1125	1700
Height	(mm)	1920	1920	1920	1920	1920	1920	2032
Operating Weight	(kg)	2130	2280	2420	2740	3000	3380	4025

Unit size		GVWF 290 G	GVWF 350 G	GVWF 375 G	GVWF 405 G	GVWF 465 G	GVWF 505 G
Compressor Lift		Low	Low	High	Low	Low	Low
Maximum Gross Capacity (1)	(kW)	1133	1162	1379	1511	1538	1704
Performances at Optimum SEER (1)							
Gross Cooling Capacity	(kW)	963	1120	1172	1477	1538	1700
Gross EER (1)		5,69	5,34	5,79	5,36	5,39	5,78
Net Cooling Capacity (1)(2)	(kW)	962	1119	1171	1476	1538	1699
Net EER (1)(3)(4)		5,55	5,19	5,64	5,21	5,27	5,70
SEER (4)		9,25	8,53	9,23	9,08	8,95	9,28
Space Cooling Efficiency ηs,c (3)	(%)	367	338	366	360	355	368
SEPR High Temperature (4)		9,66	9,34	9,96	9,03	9,35	9,98
Number of refrigerant circuits		2	2	2	2	2	2
Number of compressors		3	3	4	4	4	4
Sound power level (5)	(dB(A))	96	100	95	98	101	102
Weights and dimensions							
Length	(mm)	4730	4730	4804	4804	4804	5444
Width	(mm)	1700	1700	1800	1800	1800	2141
Height	(mm)	2032	2032	2135	2135	2135	2315
Operating Weight	(kg)	4085	4304	5002	5128	5556	8239

⁽¹⁾ Evaporator 12/7°C and 0.0 $m^2 K/kW$, and condenser at 30/35°C and 0.0 $m^2 K/kW$

⁽²⁾ Net performances calculated as per EN 14511-2013.

⁽³⁾ ns.c / SEER as defined in Directive 2009/125/EC of the European Parliament and of the Council with regard to Ecodesign requirements for Comfort Chillers with 2000 kW maximum capacity - COMMISSION REGULATION (EU) N° 2016/2281 of 20 December 2016

⁽⁴⁾ SEPR High temperature as defined in Directive 2009/125/EC of the European Parliament and of the Council with regard to Ecodesign requirements for Comfort Chillers with 2000 kW maximum capacity - COMMISSION REGULATION (EU) N° 2016/2281 of 20 December 2017

(5) At max capacity and in accordance with ISO9614

The Trane advantage





Trane is recognized as a world leader with over **100 years of experience** in creating and sustaining safe, comfortable and energy efficient environments while improving the performance of buildings and processes around the world.

Trane innovative solutions optimize indoor environments with the **broadest portfolio** of energy efficient heating, ventilating and air conditioning systems, building services, parts support and advanced controls in the industry.

To ensure your equipment continues to work at its optimum, throughout the life of the building, Trane provides a full range of service solutions, combined with in-house expertise and the **most extensive service and support network** in the industry.

And with Trane's extensive rental fleet all your temporary cooling and heating needs are served: we provide continuous cooling or heating during equipment changeouts or supplemental supply for those times when your cooling loads exceed your current system's capacity. For more information: www.trane-chiller-rental.eu







Trane – by Trane Technologies (NYSE: TT), a global climate innovator – creates comfortable, energy efficient indoor environments through a broad portfolio of heating, ventilating and air conditioning systems and controls, services, parts and supply. For more information, please visit *trane.eu* or *tranetechnologies.com*.